# **DINION IP starlight 7000 HD**

www.boschsecurity.com















- ► Excellent low-light performance
- ► Built-in Intelligent Video Analytics to trigger relevant alerts and quickly retrieve data
- ► Intelligent Dynamic Noise Reduction reduces bandwidth and storage requirements by up to 50%
- ► Extended Dynamic Range mode to see details in bright and dark areas simultaneously
- ▶ Auto back focus for fast installation

This camera provides clear images 24/7 – even at night or under low-light conditions.

The exceptional starlight sensitivity enables this camera to work with a minimum of ambient light. The extended dynamic mode provides detailed images in scenes with challenging lighting.

The camera is available in 1080p or 720p resolution versions and provides up to 60 images per second. There is a selection of high quality lenses separately available.

#### **Functions**

#### **Exceptional low-light performance**

The latest sensor technology combined with the sophisticated noise suppression results in an exceptional sensitivity in color. The low-light performance is so good that the camera continues to provide excellent color performance even with a minimum of ambient light.

#### Fast performance

The 60 images-per-second mode provides for optimum performance in fast action scenes and is particularly suitable for casino and banking applications.

#### Extended dynamic range mode

The extended dynamic range mode is based on a multiple-exposure process that captures more details in the highlights and in the shadows even in the same scene. The result is that you can easily distinguish objects and features, for example, faces with bright backlight.

The actual dynamic range of the camera is measured using Opto-Electronic Conversion Function (OECF) analysis according to IEC 62676 Part 5. This method is used to provide a standard result which can be used to compare different cameras.

#### **Content Based Imaging Technology**

Content Based Imaging Technology (CBIT) is used to radically improve image quality in all lighting conditions and to identify areas for enhanced processing. The camera examines the scene using Intelligent Video Analytics and provides feedback to retune the image processing. This provides better detail in the areas that matter and better all-round performance. With IVA, the Intelligent Auto Exposure technology, for example, allows you to view moving objects in bright and dark areas of a scene.

### **Intelligent Video Analytics**

The built-in video analytics is both robust and intelligent. The Intelligence-at-the-Edge concept now delivers even more powerful features:

- Simple calibration
- · False alarm reduction
- · Extended range identification
- · Crowd and queue management
- Density and flow counting

The mission critical video analytics reliably detects, tracks, and analyzes objects, and alerts you when predefined alarms are triggered. A smart set of alarm rules, together with object filters and tracking modes, makes complex tasks easy.

The system is also extremely robust and is able to reduce false alarms, for example from foliage or shaking objects, even in harsh weather conditions. Metadata is attached to your video to add sense and structure. This enables you to quickly retrieve the relevant images from hours of stored video. Metadata can also be used to deliver irrefutable forensic evidence or to optimize business processes based on people counting or crowd density information. Calibration is quick and easy – just enter the height of the camera. The internal gyro/accelerometer sensor provides the rest of the information to precisely calibrate the video analytics.

# Intelligent Dynamic Noise Reduction reduces bandwidth and storage requirements

The camera uses Intelligent Dynamic Noise Reduction which actively analyzes the contents of a scene and reduces noise artifacts accordingly.

The low-noise image and the efficient H.264 compression technology provide clear images while reducing bandwidth and storage by up to 50% compared to other H.264 cameras. This results in reduced-bandwidth streams that still retain a high image quality and smooth motion. The camera provides the most usable image possible by cleverly optimizing the detail-to-bandwidth ratio.

#### Area-based encoding

Area-based encoding is another feature which reduces bandwidth. Compression parameters for up to eight user-definable regions can be set. This allows uninteresting regions to be highly compressed, leaving more bandwidth for important parts of the scene.

#### Bitrate optimized profile

The average typical optimized bandwidth in kbits/s for various image rates is shown in the table:

IPS	1080p	720p	480p
60	1900	1400	722
30	1600	1200	600
15	1274	955	478
12	1169	877	438
5	757	568	284
2	326	245	122

#### Multiple streams

The innovative multi-streaming feature delivers various H.264 streams together with an M-JPEG stream. These streams facilitate bandwidth-efficient viewing and recording as well as integration with third-party video management systems.

Depending on the resolution and frame rate selected for the first stream, the second stream provides a copy of the first stream or a lower resolution stream. The third stream uses the I-frames of the first stream for recording; the fourth stream shows a JPEG image at a maximum of 10 Mbit/s.

#### Regions of interest and E-PTZ

Regions of Interest (ROI) can be user defined. The remote E-PTZ (Electronic Pan, Tilt and Zoom) controls allow you to select specific areas of the parent image. These regions produce separate streams for remote viewing and recording. These streams, together with the main stream, allow the operator to separately monitor the most interesting part of a scene while still retaining situational awareness.

Intelligent Tracking can follow objects within the defined regions of interest. Intelligent Tracking can autonomously detect and track moving objects or the user can click on an object which the tracker will then follow.

#### Storage management

Recording management can be controlled by the Bosch Video Recording Manager (VRM) or the camera can use iSCSI targets directly without any recording software.

#### Edge recording

Insert a memory card into the card slot to store up to 2 TB of local alarm recording. Pre-alarm recording in RAM reduces recording bandwidth on the network, and extends the effective life of the memory card.

#### **Cloud-based services**

The camera supports time-based or alarm-based JPEG posting to four different accounts. These accounts can address FTP servers or cloud-based storage facilities (for example, Dropbox). Video clips or JPEG images can also be exported to these accounts.

Alarms can be set up to trigger an e-mail or SMS

Alarms can be set up to trigger an e-mail or SMS notification so you are always aware of abnormal events.

#### **Easy installation**

Power for the camera can be supplied via a Power-over-Ethernet compliant network cable connection. With this configuration, only a single cable connection is required to view, power, and control the camera. Using PoE makes installation easier and more cost-effective, as cameras do not require a local power source.

The camera can also be supplied with power from +12 VDC power supplies.

To increase system reliability, the camera can be simultaneously connected to both PoE and +12 VDC supplies. If one power source fails, the other source takes over without a reboot so providing power redundancy.

The auto-focus lens wizard makes it easy for an installer to accurately focus the camera for both day and night operation. The wizard is activated from the web browser or from the on-board camera push button making it easy to choose the workflow that suits best. The automatic motorized back focus adjustment with 1:1 pixel mapping ensures the camera is always focused accurately.

#### **Automatic image rotation**

The integrated gyro/accelerometer sensor automatically corrects the image orientation in steps of 90° if the camera is mounted at right angles or upside down. The sensor image can also be rotated manually through steps of 90°.

To efficiently capture details in long hallways without loss of resolution, mount the camera at right angles. The image is displayed upright at full resolution on your monitor.

#### Scene modes

The camera has a very intuitive user interface that allows fast and easy configuration. Nine configurable modes are provided with the best settings for a variety of applications. Different scene modes can be selected for day or night situations.

#### **Hybrid operation**

A surge-protected analog video output allows full hybrid operation. This means that high resolution IP video streaming and an analog video output are available simultaneously. The hybrid functionality offers an easy migration path from legacy CCTV to a modern IP-based system.

#### True day/night switching

The camera is a true day/night camera with a mechanical filter for vivid daytime color and exceptional night-time imaging while maintaining sharp focus under all lighting conditions. The filter can be switched remotely, or automatically via a light level sensor or contact input.

#### **Data security**

Special measures have been put in place to ensure the highest level of security for device access and data transport. The three-level password protection with security recommendations allows users to customize device access. Web browser access can be protected using HTTPS and firmware updates can also be protected with authenticated secure uploads. The on-board Trusted Platform Module (TPM) and Public Key Infrastructure (PKI) support, guarantee superior protection from malicious attacks. The 802.1x network authentication with EAP/TLS, supports TLS 1.2 with updated cipher suites including AES 256 encryption.

The advanced certificate handling offers:

- Self-signed unique certificates automatically created when required
- · Client and server certificates for authentication
- · Client certificates for proof of authenticity
- · Certificates with encrypted private keys

#### **Complete viewing software**

There are many ways to access the camera's features: using a web browser, with the Bosch Video Management System, with the free-of-charge Bosch Video Client or Video Security Client, with the video security mobile app, or via third-party software.

#### Video security app

The Bosch video security mobile app has been developed to enable Anywhere access to HD surveillance images allowing you to view live images from any location. The app is designed to give you complete control of all your cameras, from panning and tilting to zoom and focus functions. It's like taking your control room with you.

This app, together with the separately available Bosch transcoder, will allow you to fully utilize our dynamic transcoding features so you can play back images even over low-bandwidth connections.

#### **System integration**

The camera conforms to the ONVIF Profile S, ONVIF Profile Q and ONVIF Profile G specifications. Compliance with these standards guarantees interoperability between network video products regardless of manufacturer.

Third-party integrators can easily access the internal feature set of the camera for integration into large projects. Visit the Bosch Integration Partner Program (IPP) website (ipp.boschsecurity.com) for more information.

#### **Certifications and approvals**

Standards	
Emission	EN 55032:2012 /AC2013 class B EN 50121-4:2006 /AC:2008 FCC: 47CFR15, class B (2015-10-1)
Immunity	EN 50130-4:2011 /A12014 (PoE, +12VDC)* EN 50121-4:2006 /AC:2008
Environmental	EN 50130-5:2011 Class II
Safety	EN 62368-1:2014/AC:2015 EN 60950-1:2006 /A11:2009 /A1:2010 / A12:2011 /A2:2013 UL 62368-1, Ed. 2, Dec 1st, 2014 UL 60950-1, Ed. 2, October 14, 2014 CAN/CSA-C22.2 No. 62368-1 CAN/CSA-C22.2 No. 60950-1
HD	SMPTE 296M-2001 (Resolution: 1280x720) SMPTE 274M-2008 (Resolution: 1920x1080)

# 4 | DINION IP starlight 7000 HD

Standards	
Color representation	ITU-R BT.709-6
ONVIF conformance	EN 50132-5-2:2011/AC:2012 EN 62676-2-3:2014

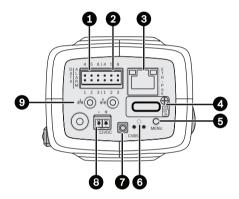
\* Chapters 7 and 8 (mains voltage supply requirement) are not applicable to the camera. However, if the system in which this camera is used needs to comply with this standard, then any power supplies used must comply with this standard.

Marks	CE, cULus, WEEE, PADS, RCM, EAC and China
	RoHS

Region	Certification
Europe	CE
USA	UL

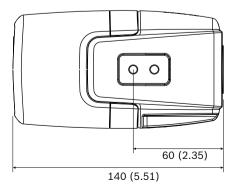
# Installation/configuration notes

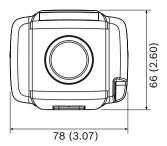
#### Controls



1	Data (RS485/422/232)	6	Reset button
2	Alarm in, alarm out	7	Video out (SMB connector)
3	10/100 Base-T Fast Ethernet	8	Power supply input (12 VDC only)
4	MicroSD card slot	9	Audio in / Audio out
5	Menu button		

#### **Dimensions**





mm (in)

# **Technical specifications**

Power		
Input voltage	Power-over-Ethernet (48 VDC nominal) and/ or +12 VDC ±10% (auxiliary)	
PoE IEEE standard	802.3af (802.3at Type 1) Power level: Class 3	
Power Consumption	7.2 W max.	
Current draw (PoE)	200 mA max.	
Current draw (12 VDC)	600 mA max.	

Sensor (1080p version)	
Sensor type	1/2.8-inch CMOS
Effective pixels	1920 (H) x 1080 (V): 2MP (approx.)

Sensor (720p version)	
Sensor type	1/2.8-inch CMOS
Effective pixels	1280 (H) x 720 (V)

# **Starlight sensitivity** (3100K, reflectivity 89%, 1/25, F1.2, 30IRE)

Color	0.0069 lx
Mono	0.0008 lx

Dynamic range – HDR mode	
High Dynamic Range (10-bit, 3x exposure)	120 dB WDR
Measured according to IEC 62676 Part 5	110 dB WDR

Video streaming	
Video compression	H.264 (MP); M- JPEG
Streaming	Multiple configurable streams in H.264 and M- JPEG, configurable frame rate and bandwidth. Regions of Interest (ROI)

Video streaming		
Camera processing latency	<55 ms (1080p60)	
GOP structure	IP, IBP, IBBP	
Encoding interval	1 to 50 [60] ips	
Video resolution (H x V)		
1080p HD	1920 x 1080 (1080p version only)	
Upright mode 1080p	1080 x 1920 (1080p version only)	
1.3 MP (4:3)	1280 x 960 (1080p version only)	
720p HD	1280 x 720	
Upright mode 720p	720 x 1280	
D1 4:3 (cropped)	704 x 480	
480p SD	Encoding: 704 x 480; Displayed: 854 x 480	
432p SD	768 x 432	
288p SD	512 x 288	
240p SD	Encoding: 352 x 240; Displayed: 432 x 240	
144p SD	256 x 144	
Camera installation		
Application variant	Starlight mode (default) / HDR - extended dynamic mode	
Base frame rate	25/30/50/60 fps (PAL/NTSC for analog output)	
Mirror image	On / Off	
Flip image	On / Off	
Rotate	0°/90°/180°/270°	
Camera LED	Enable/disable	
Analog output	Off, 4:3 letterbox, 4:3 crop, 16:9	
Positioning	Coordinates / Mounting height	
Lens wizard	Autofocus, remote zoom	
Video functions - color		
Adjustable picture settings	Contrast, Saturation, Brightness	

2500 to 10000K, 4 automatic modes (Basic,

Standard, Sodium vapor, Dominant color),

Manual mode and Hold mode

White Balance

Video functions - ALC	>	
ALC level	Adjustable	
Saturation	Adjustable from peak to average	
Shutter	Automatic Electronic Shutter (AES); Fixed shutter (1/25[30] to 1/15000) selectable; Default shutter	
Day/Night	Auto (adjustable switch points), Color, Monochrome	
Video functions - enhance		
Sharpness	Sharpness enhancement level selectable	
Backlight compensation	On/off	
Contrast enhancement	On/off	
Noise reduction	Intelligent Dynamic Noise Reduction with separate temporal and spatial adjustments	
Intelligent defog	Intelligent Defog automatically adjusts parameters for best picture in foggy or misty scenes (switchable)	
Video content analys	is	
Analysis type	Intelligent Video Analytics (IVA)	
Configurations	Silent VCA / Profile1/2 / Scheduled / Event triggered	
Alarm rules (combinable)	Any object Object in field Line crossing Enter / leave field Loitering Follow route Idle / removed object Counting Occupancy Crowd density estimation Condition change Similarity search Flow / counter flow	
Object filters	Duration Size Aspect ratio Speed Direction Color Object classes (4)	
Tracking modes	Standard (2D) tracking 3D tracking 3D people tracking Ship tracking	

Ship tracking Museum mode

Calibration / Geolocation Automatic based on gyro / accelerometer data and camera height  Tamper detection Maskable  Detection Audio; Face  Additional functions  Scene modes Nine default modes, Scheduler  Privacy Masking Eight independent areas, fully programmable Video authentication Off / Watermark / MD5 / SHA-1 / SHA-256  Display stamping Name; Logo; Time; Alarm message Pixel counter Selectable area  Camera rotation Automatic detection with manual override (90°)  Local storage Internal RAM 60 s pre-alarm recording Memory card slot microSDXC card. (A memory card of Class 6 or higher is recommended for HD recording)  Recording Continuous recording, ring recording, alarm/events/schedule recording  Input/output  Analog video out CVBS (PAL/NTSC), 1 Vpp, SMB, 75 Ohm (surge protected)  Audio connectors 3.5 mm stereo jack (x2)  Audio line in 12 kOhm typical, 1 Vrms max  Audio line out 1 Vrms at 1.5 kOhm typical,  Alarm input connectors Clamp (x2 non-isolated closing contact)  Alarm input activation voltage resistor)  Alarm output connector Clamp  Alarm output voltage 30 VAC or +40 VDC Maximum 0.5 A continuous, 10VA  Ethernet RJ45  Data port RS-232/422/485	Video content analysis		
Additional functions  Scene modes Nine default modes, Scheduler Privacy Masking Eight independent areas, fully programmable Video authentication Off / Watermark / MD5 / SHA-1 / SHA-256 Display stamping Name; Logo; Time; Alarm message Pixel counter Selectable area  Camera rotation Automatic detection with manual override (90°)  Local storage Internal RAM 60 s pre-alarm recording  Memory card slot Supports up to 32 GB microSDHC / 2 TB microSDXC card. (A memory card of Class 6 or higher is recommended for HD recording)  Recording Continuous recording, ring recording, alarm/events/schedule recording  Input/output  Analog video out CVBS (PAL/NTSC), 1 Vpp, SMB, 75 Ohm (surge protected)  Audio connectors 3.5 mm stereo jack (x2)  Audio line in 12 kOhm typical, 1 Vrms max  Audio line out 1 Vrms at 1.5 kOhm typical,  Alarm input connectors  Alarm input activation voltage resistor)  Alarm output connector  Alarm output voltage 30 VAC or +40 VDC (Maximum 0.5 A continuous, 10VA  Ethernet RJ45	,	<b>03</b> .	
Additional functions  Scene modes Nine default modes, Scheduler  Privacy Masking Eight independent areas, fully programmable  Video authentication Off / Watermark / MD5 / SHA-1 / SHA-256  Display stamping Name; Logo; Time; Alarm message  Pixel counter Selectable area  Camera rotation Automatic detection with manual override (90°)  Local storage  Internal RAM 60 s pre-alarm recording  Memory card slot Supports up to 32 GB microSDHC / 2 TB microSDXC card. (A memory card of Class 6 or higher is recommended for HD recording)  Recording Continuous recording, ring recording. alarm/events/schedule recording  Input/output  Analog video out CVBS (PAL/NTSC), 1 Vpp, SMB, 75 Ohm (surge protected)  Audio connectors 3.5 mm stereo jack (x2)  Audio line in 12 kOhm typical, 1 Vrms max  Audio line out 1 Vrms at 1.5 kOhm typical,  Alarm input connectors  Alarm input activation voltage +5 VDC to +40 VDC (+3.3 VDC with DC-coupled 22 kOhm pull-up resistor)  Alarm output voltage 30 VAC or +40 VDC Maximum 0.5 A continuous, 10VA  Ethernet RJ45	Tamper detection	Maskable	
Scene modes Nine default modes, Scheduler Privacy Masking Eight independent areas, fully programmable Video authentication Off / Watermark / MD5 / SHA-1 / SHA-256 Display stamping Name; Logo; Time; Alarm message Pixel counter Selectable area  Camera rotation Automatic detection with manual override (90°)  Local storage Internal RAM 60 s pre-alarm recording Memory card slot Supports up to 32 GB microSDHC / 2 TB microSDXC card. (A memory card of Class 6 or higher is recommended for HD recording)  Recording Continuous recording, ring recording. alarm/ events/schedule recording  Input/output Analog video out CVBS (PAL/NTSC), 1 Vpp, SMB, 75 Ohm (surge protected)  Audio connectors 3.5 mm stereo jack (x2)  Audio line out 1 Vrms at 1.5 kOhm typical, Alarm input connectors  Alarm input activation voltage (+3.3 VDC with DC-coupled 22 kOhm pull-up resistor)  Alarm output connector  Alarm output voltage Maximum 0.5 A continuous, 10VA  Ethernet RJ45	Detection	Audio; Face	
Privacy Masking  Video authentication  Off / Watermark / MD5 / SHA-1 / SHA-256  Display stamping  Name; Logo; Time; Alarm message  Pixel counter  Selectable area  Camera rotation  Automatic detection with manual override (90°)  Local storage  Internal RAM  60 s pre-alarm recording  Memory card slot  Supports up to 32 GB microSDHC / 2 TB microSDXC card. (A memory card of Class 6 or higher is recommended for HD recording)  Recording  Continuous recording, ring recording, alarm/events/schedule recording  Input/output  Analog video out  CVBS (PAL/NTSC), 1 Vpp, SMB, 75 Ohm (surge protected)  Audio connectors  3.5 mm stereo jack (x2)  Audio line in  12 kOhm typical, 1 Vrms max  Audio line out  1 Vrms at 1.5 kOhm typical,  Alarm input connectors  Clamp (x2 non-isolated closing contact)  Clamp (x3 NDC with DC-coupled 22 kOhm pull-up resistor)  Alarm output connector  Alarm output voltage  30 VAC or +40 VDC Maximum 0.5 A continuous, 10VA  Ethernet  RJ45	Additional functions		
Video authentication  Display stamping  Name; Logo; Time; Alarm message  Pixel counter  Selectable area  Camera rotation  Automatic detection with manual override (90°)  Local storage  Internal RAM  60 s pre-alarm recording  Memory card slot  microSDXC card. (A memory card of Class 6 or higher is recommended for HD recording)  Recording  Continuous recording, ring recording. alarm/ events/schedule recording  Input/output  Analog video out  CVBS (PAL/NTSC), 1 Vpp, SMB, 75 Ohm (surge protected)  Audio connectors  3.5 mm stereo jack (x2)  Audio line in  12 kOhm typical, 1 Vrms max  Audio line out  1 Vrms at 1.5 kOhm typical,  Alarm input connectors  Alarm input activation voltage  (+3.3 VDC with DC-coupled 22 kOhm pull-up resistor)  Alarm output connector  Alarm output voltage  30 VAC or +40 VDC Maximum 0.5 A continuous, 10VA  Ethernet  RJ45	Scene modes	Nine default modes, Scheduler	
Display stamping Pixel counter  Selectable area  Camera rotation  Automatic detection with manual override (90°)  Local storage  Internal RAM  60 s pre-alarm recording  Memory card slot  Supports up to 32 GB microSDHC / 2 TB microSDXC card. (A memory card of Class 6 or higher is recommended for HD recording)  Recording  Continuous recording, ring recording. alarm/events/schedule recording  Input/output  Analog video out  CVBS (PAL/NTSC), 1 Vpp, SMB, 75 Ohm (surge protected)  Audio connectors  3.5 mm stereo jack (x2)  Audio line in  12 kOhm typical, 1 Vrms max  Audio line out  1 Vrms at 1.5 kOhm typical,  Clamp (x2 non-isolated closing contact)  connectors  Alarm input activation voltage  +5 VDC to +40 VDC (+3.3 VDC with DC-coupled 22 kOhm pull-up resistor)  Alarm output connector  Alarm output voltage  30 VAC or +40 VDC Maximum 0.5 A continuous, 10VA  Ethernet  RJ45	Privacy Masking	Eight independent areas, fully programmable	
Pixel counter  Camera rotation  Automatic detection with manual override (90°)  Local storage  Internal RAM  60 s pre-alarm recording  Memory card slot  Supports up to 32 GB microSDHC / 2 TB microSDXC card. (A memory card of Class 6 or higher is recommended for HD recording)  Recording  Continuous recording, ring recording, alarm/events/schedule recording  Input/output  Analog video out  CVBS (PAL/NTSC), 1 Vpp, SMB, 75 Ohm (surge protected)  Audio connectors  3.5 mm stereo jack (x2)  Audio line in  12 kOhm typical, 1 Vrms max  Audio line out  1 Vrms at 1.5 kOhm typical,  Alarm input connectors  Clamp (x2 non-isolated closing contact)  Clamp  Clamp  Clamp  Clamp  Clamp  Clamp  Clamp  Tonnector  Alarm output voltage  30 VAC or +40 VDC Maximum 0.5 A continuous, 10VA  Ethernet  RJ45	Video authentication	Off / Watermark / MD5 / SHA-1 / SHA-256	
Local storage Internal RAM 60 s pre-alarm recording Memory card slot Supports up to 32 GB microSDHC / 2 TB microSDXC card. (A memory card of Class 6 or higher is recommended for HD recording)  Recording Continuous recording, ring recording. alarm/ events/schedule recording  Input/output  Analog video out CVBS (PAL/NTSC), 1 Vpp, SMB, 75 Ohm (surge protected)  Audio connectors 3.5 mm stereo jack (x2)  Audio line in 12 kOhm typical, 1 Vrms max  Audio line out 1 Vrms at 1.5 kOhm typical,  Clamp (x2 non-isolated closing contact)  Clamp (x3 NDC with DC-coupled 22 kOhm pull-up resistor)  Alarm output connector  Alarm output voltage 30 VAC or +40 VDC Maximum 0.5 A continuous, 10VA  Ethernet RJ45	Display stamping	Name; Logo; Time; Alarm message	
Local storage  Internal RAM 60 s pre-alarm recording  Memory card slot Supports up to 32 GB microSDHC / 2 TB microSDXC card. (A memory card of Class 6 or higher is recommended for HD recording)  Recording Continuous recording, ring recording. alarm/events/schedule recording  Input/output  Analog video out CVBS (PAL/NTSC), 1 Vpp, SMB, 75 Ohm (surge protected)  Audio connectors 3.5 mm stereo jack (x2)  Audio line in 12 kOhm typical, 1 Vrms max  Audio line out 1 Vrms at 1.5 kOhm typical,  Alarm input connectors  Alarm input activation voltage +5 VDC to +40 VDC (+3.3 VDC with DC-coupled 22 kOhm pull-up resistor)  Alarm output voltage 30 VAC or +40 VDC Maximum 0.5 A continuous, 10VA  Ethernet RJ45	Pixel counter	Selectable area	
Internal RAM  60 s pre-alarm recording  Memory card slot  Supports up to 32 GB microSDHC / 2 TB microSDXC card. (A memory card of Class 6 or higher is recommended for HD recording)  Recording  Continuous recording, ring recording. alarm/events/schedule recording  Input/output  Analog video out  CVBS (PAL/NTSC), 1 Vpp, SMB, 75 Ohm (surge protected)  Audio connectors  3.5 mm stereo jack (x2)  Audio line in  12 kOhm typical, 1 Vrms max  Audio line out  1 Vrms at 1.5 kOhm typical,  Clamp (x2 non-isolated closing contact)  Clamp (x3 vDC with DC-coupled 22 kOhm pull-up resistor)  Alarm output connector  Alarm output voltage  30 VAC or +40 VDC Maximum 0.5 A continuous, 10VA  Ethernet  RJ45	Camera rotation		
Memory card slot  Supports up to 32 GB microSDHC / 2 TB microSDXC card. (A memory card of Class 6 or higher is recommended for HD recording)  Recording  Continuous recording, ring recording. alarm/ events/schedule recording  Input/output  Analog video out  CVBS (PAL/NTSC), 1 Vpp, SMB, 75 Ohm (surge protected)  Audio connectors  3.5 mm stereo jack (x2)  Audio line in  12 kOhm typical, 1 Vrms max  Audio line out  1 Vrms at 1.5 kOhm typical,  Clamp (x2 non-isolated closing contact)  Clamp (x3 VDC with DC-coupled 22 kOhm pull-up resistor)  Alarm output connector  Alarm output connector  Alarm output voltage  30 VAC or +40 VDC Maximum 0.5 A continuous, 10VA  Ethernet  RJ45	Local storage		
microSDXC card. (A memory card of Class 6 or higher is recommended for HD recording)  Recording  Continuous recording, ring recording. alarm/ events/schedule recording  Input/output  Analog video out  CVBS (PAL/NTSC), 1 Vpp, SMB, 75 Ohm (surge protected)  Audio connectors  3.5 mm stereo jack (x2)  Audio line in  12 kOhm typical, 1 Vrms max  Audio line out  1 Vrms at 1.5 kOhm typical,  Clamp (x2 non-isolated closing contact)  Clamp (x2 non-isolated closing contact)  Alarm input activation voltage  +5 VDC to +40 VDC (+3.3 VDC with DC-coupled 22 kOhm pull-up resistor)  Alarm output connector  Alarm output voltage  30 VAC or +40 VDC Maximum 0.5 A continuous, 10VA  Ethernet  RJ45	Internal RAM	60 s pre-alarm recording	
Input/output  Analog video out  CVBS (PAL/NTSC), 1 Vpp, SMB, 75 Ohm (surge protected)  Audio connectors  3.5 mm stereo jack (x2)  Audio line in  12 kOhm typical, 1 Vrms max  Audio line out  1 Vrms at 1.5 kOhm typical,  Clamp (x2 non-isolated closing contact)  Clamp (x2 non-isolated closing contact)  Alarm input activation voltage  +5 VDC to +40 VDC (+3.3 VDC with DC-coupled 22 kOhm pull-up resistor)  Alarm output connector  Alarm output voltage  30 VAC or +40 VDC Maximum 0.5 A continuous, 10VA  Ethernet  RJ45	Memory card slot	microSDXC card. (A memory card of Class 6	
Analog video out  CVBS (PAL/NTSC), 1 Vpp, SMB, 75 Ohm (surge protected)  Audio connectors  3.5 mm stereo jack (x2)  Audio line in  12 kOhm typical, 1 Vrms max  Audio line out  1 Vrms at 1.5 kOhm typical,  Clamp (x2 non-isolated closing contact)  Clamp (x2 non-isolated closing contact)  Alarm input activation voltage  +5 VDC to +40 VDC (+3.3 VDC with DC-coupled 22 kOhm pull-up resistor)  Alarm output connector  Clamp  Clamp  Clamp  Clamp  Clamp  Clamp  Clamp  To VAC or +40 VDC Maximum 0.5 A continuous, 10VA	Recording		
(surge protected)  Audio connectors  3.5 mm stereo jack (x2)  Audio line in  12 kOhm typical, 1 Vrms max  Audio line out  1 Vrms at 1.5 kOhm typical,  Clamp (x2 non-isolated closing contact)  Clamp input connectors  Alarm input activation voltage  +5 VDC to +40 VDC (+3.3 VDC with DC-coupled 22 kOhm pull-up resistor)  Alarm output connector  Clamp  Clamp  Clamp  Clamp  Clamp  Clamp  Clamp  Clamp  Alarm output voltage  30 VAC or +40 VDC Maximum 0.5 A continuous, 10VA  Ethernet  RJ45	Input/output		
Audio line in  12 kOhm typical, 1 Vrms max  Audio line out  1 Vrms at 1.5 kOhm typical,  Clamp (x2 non-isolated closing contact)  Alarm input activation voltage  +5 VDC to +40 VDC (+3.3 VDC with DC-coupled 22 kOhm pull-up resistor)  Alarm output connector  Alarm output voltage  30 VAC or +40 VDC Maximum 0.5 A continuous, 10VA  Ethernet  RJ45	Analog video out		
Audio line out  1 Vrms at 1.5 kOhm typical,  Clamp (x2 non-isolated closing contact)  Alarm input activation voltage  +5 VDC to +40 VDC (+3.3 VDC with DC-coupled 22 kOhm pull-up resistor)  Alarm output connector  Clamp  Clamp  30 VAC or +40 VDC Maximum 0.5 A continuous, 10VA  Ethernet  RJ45	Audio connectors	3.5 mm stereo jack (x2)	
Alarm input connectors  Alarm input activation voltage  Alarm output connector  Alarm output connector  Alarm output voltage  30 VAC or +40 VDC Maximum 0.5 A continuous, 10VA  Ethernet  Clamp (x2 non-isolated closing contact)  +5 VDC to +40 VDC (+3.3 VDC with DC-coupled 22 kOhm pull-up resistor)  Clamp  Clamp  Clamp  Alarm output voltage  30 VAC or +40 VDC Maximum 0.5 A continuous, 10VA	Audio line in	12 kOhm typical, 1 Vrms max	
connectors  Alarm input activation voltage  +5 VDC to +40 VDC (+3.3 VDC with DC-coupled 22 kOhm pull-up resistor)  Alarm output connector  Alarm output voltage  30 VAC or +40 VDC Maximum 0.5 A continuous, 10VA  Ethernet  RJ45	Audio line out	1 Vrms at 1.5 kOhm typical,	
activation voltage (+3.3 VDC with DC-coupled 22 kOhm pull-up resistor)  Alarm output connector  Alarm output voltage 30 VAC or +40 VDC Maximum 0.5 A continuous, 10VA  Ethernet RJ45		Clamp (x2 non-isolated closing contact)	
Connector  Alarm output voltage 30 VAC or +40 VDC Maximum 0.5 A continuous, 10VA  Ethernet RJ45		(+3.3 VDC with DC-coupled 22 kOhm pull-up	
Maximum 0.5 A continuous, 10VA  Ethernet RJ45		Clamp	
	Alarm output voltage		
Data port RS-232/422/485	Ethernet	RJ45	
	Data port	RS-232/422/485	

Audio streaming		
Standard	G.711, 8 kHz sampling rate L16, 16 kHz sampling rate AAC-LC, 48 kbps at 16 kHz sampling rate AAC-LC, 80 kbps at 16 kHz sampling rate	
Signal-to-Noise Ratio	>50 dB	
Audio Streaming	Full-duplex / half duplex	
Software		
Unit discovery	IP Helper	
Unit configuration	Via web browser or Configuration Manager	
Firmware update	Remotely programmable	
Software viewing	Web browser; Video Security Client; Video Security App; Bosch Video Management System; Bosch Video Client; or third party software	
Latest firmware and software	http://downloadstore.boschsecurity.com/	
Network		
Protocols	IPv4, IPv6, UDP, TCP, HTTP, HTTPS, RTP/ RTCP, IGMP V2/V3, ICMP, ICMPv6, RTSP, FTP, Telnet, ARP, DHCP, APIPA (Auto-IP, link local address), NTP (SNTP), SNMP (V1, MIB- II), 802.1x, DNS, DNSv6, DDNS (DynDNS.org, selfHOST.de, no-ip.com), SMTP, iSCSI, UPnP (SSDP), DiffServ (QoS), LLDP, SOAP, Dropbox, CHAP, digest authentication	
Encryption	TLS 1.2, SSL, DES, 3DES	
Ethernet	10/100 Base-T, auto-sensing, half/full duplex	
Connectivity	Auto-MDIX	
Interoperability	ONVIF Profile S; GB/T 28181	
Optical		
Lens mount	CS mount (C-mount with adapter ring)	
Lens connector	Standard 4-pin DC-iris connector	
Lens Types	Manual and DC-Iris auto-detect with override DC-iris drive: max. 50 mA continuous	
Lens Controls	Wizard from web page or camera button	
Mechanical		
Dimensions (W x H x L)	78x66x140 mm (3.07 x 2.6 x 5.52 inch) without lens	
Weight	690 g (1.52 lb) without lens	

Mechanical		
Color	RAL 9007 Metallic Titanium	
Tripod Mount	Bottom (isolated) and top 1/4-inch 20 UNC	
Environmental		
Operating Temperature	-20°C to +50°C (-4°F to 122°F)	
Storage Temperature	-30°C to +70°C (-22°F to +158°F)	
Operating Humidity	20% to 93% RH	
Storage Humidity	up to 98% RH	

#### **Ordering information**

#### **DINION IP starlight 7000 HD**

High-performance IP box camera for IVA-optimized, mission-critical, HD surveillance in low light and with hybrid IP/analog operation.

Order number NBN-73013-BA

#### **DINION IP starlight 7000 HD**

High-performance IP box camera for IVA-optimized, mission-critical, HD surveillance in low light and with hybrid IP/analog operation.

Order number NBN-73023-BA

#### Accessories

#### Varifocal SR Megapixel Lens

Varifocal SR megapixel IR corrected lens. 1/2.5" sensor; CS-mount; 4-pin SR-iris; 5 MP; 9 to 40 mm; F1.5 to F8

Order number LVF-5005C-S0940

#### Varifocal SR Megapixel Lens

Varifocal SR megapixel lens. 1/2" sensor; C-mount; 4-pin SR-iris; 3 MP; 3.8 to 13 mm; F1.4 to F8 Order number LVF-5003N-S3813

#### Varifocal SR Megapixel Lens

Varifocal SR megapixel IR corrected lens. 1/2.5" sensor; CS-mount; 4-pin SR-iris; 5 MP; 1.8 to 3 mm; F1.8 to F8

Order number LVF-5005C-S1803

#### Varifocal SR Megapixel Lens

Varifocal SR megapixel IR corrected lens. 1/1.8" sensor; CS-mount; 4-pin SR-iris; 5MP; 4.1 to 9 mm; F1.6 to F8
Order number LVF-5005C-S4109

#### Varifocal Megapixel Lens

Varifocal megapixel IR corrected lens. 1/1.8" sensor max; C-mount; 4-pin DC-iris; 5 MP; 12 to 50 mm; F1.6 to T360

Order number LVF-5005N-S1250

#### S1374 Adapter

Adapter to convert C mount lens to CS mount camera Order number **S1374** 

#### **UPA-1220-60 Power Supply**

Power supply for camera. 120 VAC, 60 Hz In; 12 VDC, 1 A Out; regulated

Order number UPA-1220-60

#### **UPA-1220-50 Power Supply**

Power supply for camera. 220 VAC, 50 Hz In; 12 VDC, 1 A Out; regulated Order number **UPA-1220-50** 

#### TC9210U Indoor Camera Mount

universal wall/ceiling grid, for 6-inch, 4.5 kg (10 lb) max load, off-white finish, incl. T-Bar ceiling clip and wall/ceiling mount flange
Order number **TC9210U** 

#### **UHO-HBGS-51 Outdoor Housing**

Outdoor housing for (230 VAC / 12 VDC) camera. 230 VAC power supply; blower; feed-through cabling Order number **UHO-HBGS-51** 

#### **UHO-HBGS-61 Outdoor Housing**

Outdoor housing for (120 VAC / 12 VDC) camera. 120 VAC (60 Hz) power supply; blower; feed-through cabling

Order number UHO-HBGS-61

### **UHO-HBGS-11 Outdoor Housing**

Outdoor housing for (24 VAC / 12 VDC) camera. 24 VAC power supply; blower; feed-through cabling Order number **UHO-HBGS-11** 

#### **UHO PoE Outdoor Camera Housing**

Outdoor camera housing with PoE input. IP67; cable gland

Order number UHO-POE-10

#### LTC 9215/00 Mount

Wall mount for camera housing, cable feed-through, 30 cm (12 in.)

Order number LTC9215/00

#### LTC 9215/00S Mount

Wall mount for camera housing, cable feed-through, 18 cm (7 in.)

Order number LTC9215/00S

#### LTC 9219/01 Feed-through J-Mount

J-mount for camera housing, 40 cm (15-inch), 9 kg (20 lb) max load

Order number LTC 9219/01

#### LTC 9210/01 Column Mount

Feed-through column mount for 20 cm (8 in.), 9 kg (20 lb) maximum load. Light gray finish.

Order number LTC 9210/01

#### LTC 9213/01 Pole Mount Adapter

Flexible pole mount adapter for camera mounts (use together with the appropriate wall mount bracket). Max. 9 kg (20 lb); 3 to 15 inch diameter pole; stainless steel straps

Order number LTC 9213/01

#### Monitor/DVR Cable SMB 0.3M

0.3 m (1 ft) analog cable, SMB (female) to BNC (female) to connect camera to coaxial cable Order number NBN-MCSMB-03M

## Monitor/DVR Cable SMB 3.0M

3 m (9 ft) analog cable, SMB (female) to BNC (male) to connect camera to monitor or DVR Order number NBN-MCSMB-30M

#### **VIDEOJET XTC XF Video Transcoder**

High-performance video transcoder. H.264; CF card slot; ROI; max resolution 1080p; 2 channels Order number **VJT-XTCXF** 

#### NPD-5001-POE Midspan PoE Injector

Power-over-Ethernet midspan injector for use with PoE enabled cameras; 15.4 W, 1-port Order number NPD-5001-POE

#### NPD-5004-POE Midspan PoE Injector

Power-over-Ethernet midspan injectors for use with PoE enabled cameras; 15.4 W, 4-ports Order number NPD-5004-POE

#### Represented by:

Europe, Middle East, Africa: Bosch Security Systems B.V. P.O. Box 80002 5600 JB Eindhoven, The Netherlands Phone: + 31 40 2577 284 emea.securitysystems@bosch.com emea.boschsecurity.com Germany: Bosch Sicherheitssysteme GmbH Robert-Bosch-Ring 5 85630 Grasbrunn Germany www.boschsecurity.com

#### North America

Bosch Security Systems, Inc. 130 Perinton Parkway Fairport, New York, 14450, USA Phone: +1 800 289 0096 Fax: +1 585 223 9180 onlinehelp@us.bosch.com www.boschsecurity.us

#### Asia-Pacific:

Robert Bosch (SEA) Pte Ltd, Security Systems 11 Bishan Street 21 Singapore 573943 Phone: +65 6571 2808 Fax: +65 6571 2699 apr.securitysystems@bosch.com www.boschsecurity.asia